


# Integrated impact assessment of decarbonisation pathways for the EU

**Insights from the REEEM Project** 

#### Dr. Francesco Gardumi

division of Energy Systems Analysis KTH Royal Institute of Technology gardumi@kth.se





### **Overview of REEEM**

#### **Key figures**

Funded under GA N. 691729, Horizon 2020 Low-Carbon Energy call LCE21-2015.

#### **Objective**

To gain comprehensive understanding of the **system-wide implications of energy strategies.** 

#### **Focus**

**Energy strategies** focus on transitions to a competitive low-carbon EU energy society, as described by the Strategic Energy Technology (SET) Plan.

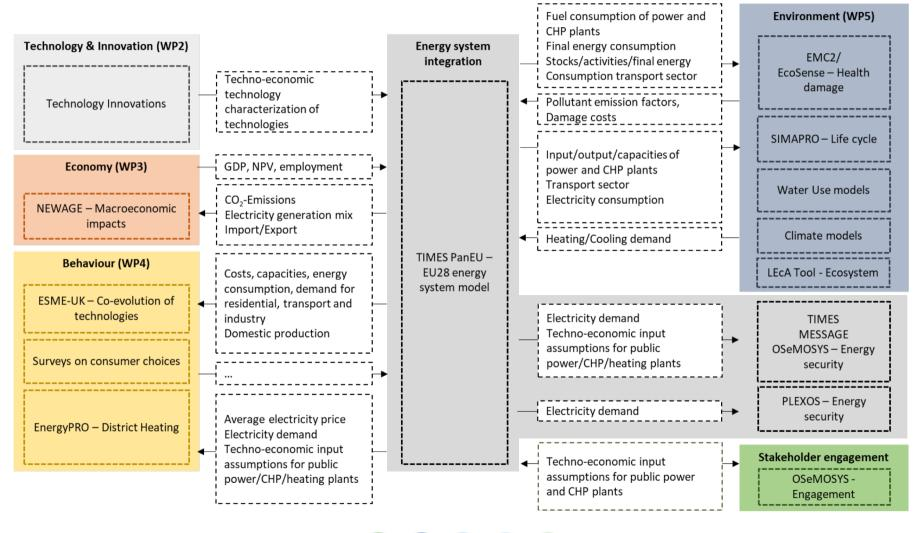
#### Methodology

A large ensemble of models to study the role of technologies, innovation and consumers in EU decarbonisation pathways.

Integrated economic, environmental and social impact assessments produced.









#### **Analysis in three parts**

- 1. Collection of technology innovation data on selected technologies
- 2. PanEU modelling
- 3. Regional / National / Local case studies



#### 1. Collection of technology innovation data

Collection coordinated by KIC InnoEnergy through networks of experts in industry, literature work, local experts and workshops.

Three themes chosen (technologies relevant in the EC's Strategic Energy Technology Plan):

- Energy storage
- Renewables
- Efficiency measures in buildings

Techno-economic data projections for these technologies **produced and fed to all models**, both for PanEU modelling and regional/national/local modelling.



#### 2. PanEU modelling

EU28 energy system model and impacts on economy, environment and society.

- Energy system model TIMES PanEU
- GDP, employment and competitiveness effects NEWAGE
- Health damage costs of emissions Ecosense, EVA, EMC2
- Life cycle consumption of resources SimaPro
- Critical materials literature study

All models calibrated on a **Base Pathway** (and, further on, on others).



#### 2. PanEU n

EU28 ener

Energy s

GDP, em

Health d

Life cyc

Critical r

Energy system **decarbonisation** in a EU political, economic, social, technological and environmental setting **evolving from the current one without major disruptions**.

- Political: stronger policy parallels between clusters of countries
- Economic: growth restarts, at different speeds
- Societal: no strong engagement in energy transition
- Climate: RCP2.6, lower availability of water locally
- Technological: currently commercially available techs, no breakthrough

All models calibrated on a **Base Pathway** (and, further on, on others).



#### 2. PanEU modelling

EU28 energy system model and impacts on economy, environment and society.

- Energy system model TIMES PanEU
- GDP, employment and competitiveness effects NEWAGE
- Health damage costs of emissions Ecosense, EVA, EMC2
- Life cycle consumption of resources SimaPro
- Critical materials literature study

Some of the models, **one-by-one soft-linked with TIMES to endogenise** economic and environmental impacts.



#### 3. Regional / national / local case studies

- **UK**: Co-evolution and crowding out of technologies
- **Lithuania**: Ecosystem services
- Helsinki, Kaunas and Warsaw: District heating networks
- Baltic countries: Energy supply security
- Balkans: Grid dispatch
- **UK, Finland, Croatia**: consumer choices of end-use technologies surveys

#### Pathways are region/country specific.

One Base Pathway in each case, calibrated as much as possible on the PanEU one, plus branchings / sensitivities around this pathway.





### **Mid-term insights**

#### Pan EU scale

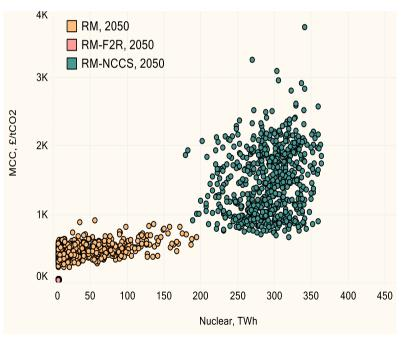
- In a cost-optimal transition, emission reduction burden sharing according to marginal abatement costs of countries
- Decarbonisation per se negative impact on GDP and Job growth. But we must account for returns on technology learning, avoided externalities, brain-drain phenomenon
- Technology-wise, rooftop solar PV and onshore wind cost competitive, storage not always



### **Mid-term insights**

#### Regional / national / local scale

 UK – Co-evolution and crowding out of technologies: CCS can be cost competitive and replace wind generation and nuclear, with lower mitigation costs

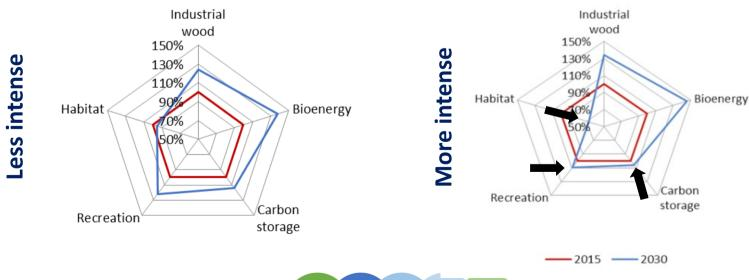




### **Mid-term insights**

#### Regional / national / local scale

- **Lithuania Ecosystem services**: the cost optimal energy system decarbonisation strategy may imply too high utilisation of forestry biomass than what the ecosystem can provide.
- Lithuania Ecosystem services: also intensity of use of biomass has trade-offs.







### **Thoughts**

- Soft-linking models with different spatial scales: aggregation and disaggregation of modelling inputs (capacity, efficiency, emission factors, costs, etc.)
- How to harmonise pathway assumptions when different geographic scope: e.g. policy assumptions sometimes just qualitative match
- **Boundaries of the analysis**: careful when making assumptions / extracting insights on Life Cycle consumption of resources, critical materials and technology learning
- Extrapolating results from a regional / national / local case study and feeding them to the PanEU models: is it always possible?

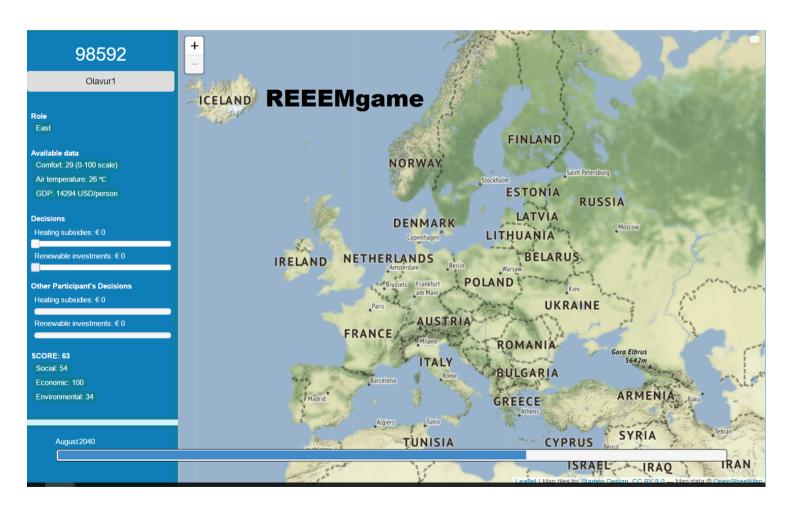


### Dissemination of the insights

- 1) Policy briefs/Reports/Technology Roadmaps: insights and recommendations from the assessments, for EC and national policy makers;
- 2) Online pathway diagnostics tool: open source and linked to *pathway database*, enable comparison and prioritization of pathways;
- 3) Open Source Engagement Model: low-threshold model in OSeMOSYS to emulate key findings
- 4) Learning simulation: serious game based on the results of the Engagement Model, to be played in HEI and demonstration sessions with pedagogical intent.



# **Dissemination of the insights** (Learning simulation: a REEEM Game)





### **REEEM Consortium**





## Thank you

Dr. Francesco Gardumi - gardumi@kth.se

division of Energy Systems Analysis

Department of Energy, KTH Royal Institute of Technology

More info and presentation at: www.reeem.org



### **Pathway Database concept**

Open source pathway database including inputs and outputs of the models

Language: SQL

**Host: DTU** 

Accessed by the partners through PGAdmin4

Open source routines for import/export of data on the **REEEM GitHub** 

